

ROOM COOLING

x-NEXT3

HEAT REJECTION PRODUCTS

GR2 & DR2

Complete Direct Expansion solution for IT cooling Applications

30 - 140 kW







x-NEXT3-G02



1. Family overview

- The application
- 3. Technical insight
- 4. Quality
- 5. Configurations
- 6. Performance
- 7. Control system
- 8. Further options
- 9. How to sell



The range -x-NEXT3

ROOM COOLING

x-NEXT3-i-G02 x-NEXT3-f-G02

Indoor air conditioner, air-cooled and water-cooled

- VSD and ON/OFF scroll compressors
- EC fans with proprietary design impeller
- MCHX evaporating coil
- 3 modules for a cooling capacity range from 30 to 140 kW





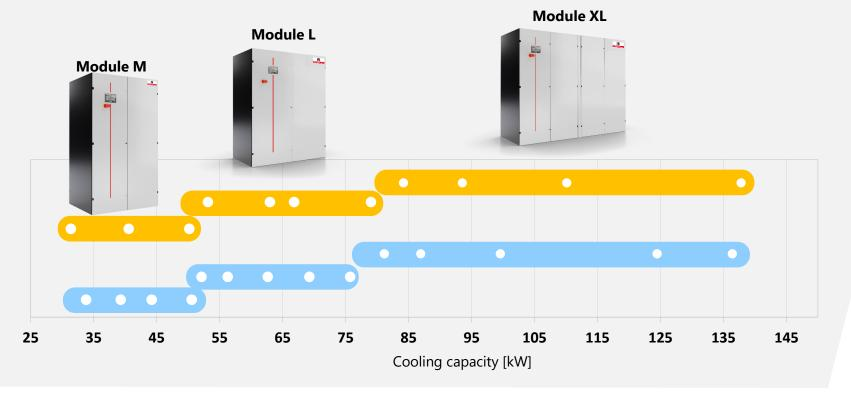
The range

ROOM COOLING

x-NEXT3-G02

VSD compressor

ON/OFF compressor



@Return air 30 °C, 35% RH, Condensing Temperature 45 °C



Nomenclature

1 2 3 4 5 6 7

x-NEXT3-i-G02-DX-U-029

1 System **x** – Direct expansion Refrigerant **G02** - R410A **2** Family name **NEXT3** – Air conditioner 6 Air supply **O** – Over 3 Compressor i – Inverter driven 029 - Model/Cooling 7 Size type **f** – Fixed speed capacity 5 Version **DX**- Direct expansion **DX DF** – Dual fluid: Direct expansion + Chilled water coil **DW** – Direct expansion, water cooled **DW FC**- Direct expansion + FC coil, water cooled **DW DF** – Dual fluid: Direct expansion + Chilled water coil, water cooled

1

Family overview



The range – GR2 & DR2

HEAT REJECTION PRODUCTS

GR2

Remote condenser

- MCHX or Tube & Fins coil
- **EC** or AC fans
- 12 sizes for a heat rejection from 11 to 176 kW

DR2

Dry-cooler

- Tube & Fins coil
- **EC** or AC fans
- 9 sizes for a heat rejection from 13 to 163 kW





The range





Nomenclature

1 Family name Fan type **GR2** – Remote condenser **E** – Axial EC **DR2** – Dry-cooler A - Axial AC 5 Size **MC** – Microchannel 2 Coil type **014** - Model/Cooling (only for GR2) capacity **TF** – Tube and fins *I-1* – Standard 3 Acoustic version **SL** – Super low noise





x-NEXT3-G02

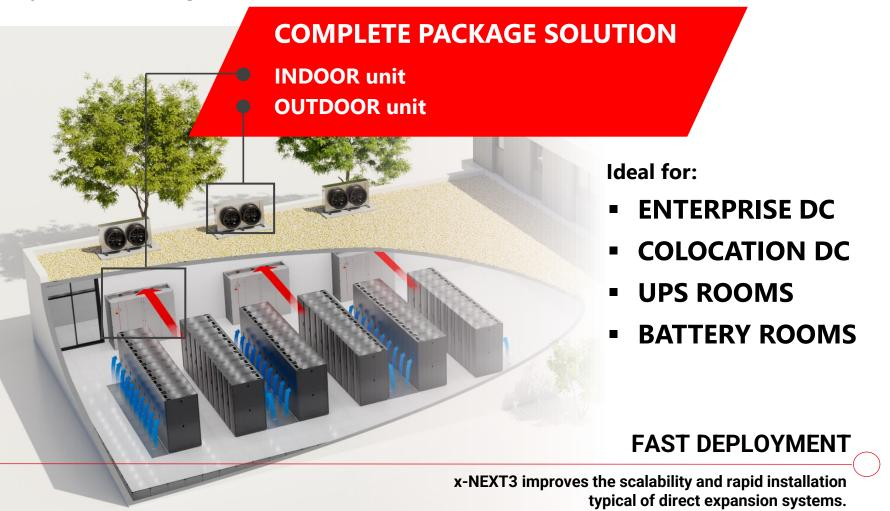


- 1. Family overview
- 2. The application
 - 3. Technical insight
 - 4. Quality
 - 5. Configurations
 - 6. Performance
 - 7. Control system
 - 8. Further options
 - 9. How to sell

The application



System and target





Strong points



Full inverter technology

01.	Energy	saving	at	partial	loads
-----	--------	--------	----	---------	-------

03. Lasting investment. The capacity increase accompanies the growth of your datacenter.



Unmatched performance

x-MEXT brings efficiency to another level. This performance coupling with excellent compactness creates a combination that makes it the most competitive solution in the market.



Full frontal accessibility

Service-oriented design leads each component to be easily access for routine and extraordinary maintenance.





x-NEXT3-G02



- 1. Family overview
- 2. The application

3. Technical insight

- 4. Quality
- 5. Configurations
- 6. Performance
- 7. Control system
- 8. Further options
- 9. How to sell



Main components

Microchannel coil

Evaporator with **microchannel heat exchanger** to increase performance and minimise footprint.

VSD scroll compressor



Variable-speed scroll compressor allowing continuous modulation.

In combination On/Off compressor for tandem solution (1+i)

EC fan 🙏

EC fan with impeller in recycled plastic material, **devoted designed** for x-NEXT3.

Interfacing device



7' Touch screen (opt.6195)



Compact Keyboard



KipLink (opt.6196)

GR2 & DR2

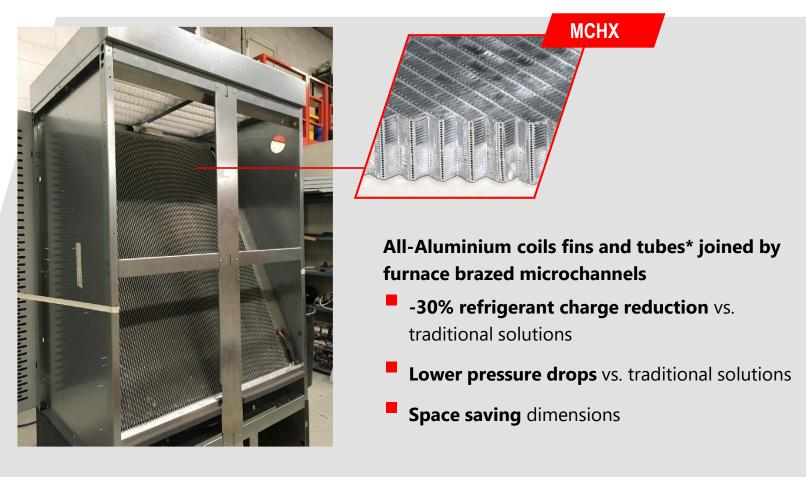


Heat rejection units equipped with **EC** or AC axial fans. Available with microchannel coils or Tube & Fins and several **surface treatments**





Main components – Microchannel coil



*Cu/Al coil for XL module



Main components – EC fans







PROPRIETARY DESIGN

Tested and **designed specifically for x-NEXT3** and to meet the air supply requirements of data centres



RECYCLED MATERIAL

The impeller is made from a **recycled** plastic material

EFFICIENCY



BLDC motor and blades designed to **maximise** EER



Main components – VSD compressor



ADVANTAGES

Energy saving at partial loads

Precise and reliable capacity regulation in any conditions

The capacity increase **accompanies the growth** of your datacenter.

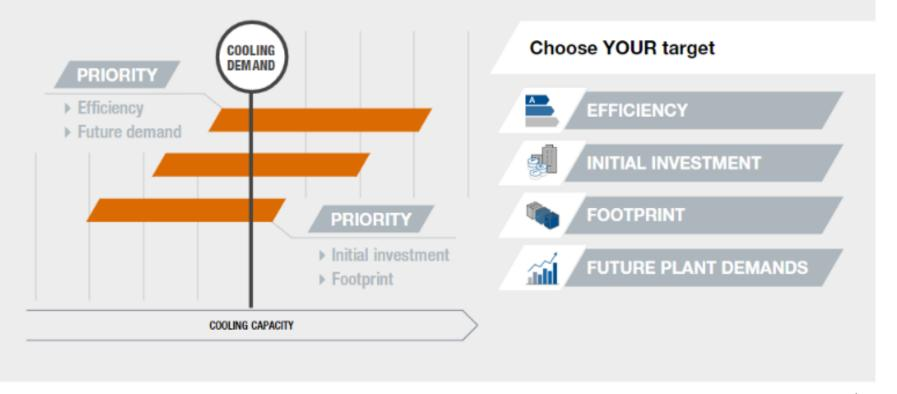


Selection



FLEXIBLE SELECTION

The smart design of the units combined with the ELCAWorld selection software allows you to always choose the right unit for every project, prioritizing efficiency, additional future plant demands or reducing the initial investment and the footprint.





Compressor type distribution – VSD range



Model	029	040	051
Circuits	1	1	1
Compressor	inv	inv	inv



Model	052	067	076	
Circuits	1	1	1	
Compressor	inv	1 + inv	1+ inv	



Model	078	090	108	140
Circuits	2	2	2	2
Compressor	2 x inv	2 x inv	2 x(1+inv)	2 x (1+inv)



Compressor type distribution – ON/OFF range



Model	035	038	042	047
Circuits	1	1	1	1
Compressor	On/off	On/off	On/off	On/off



Model	048	054	061	070	075
Circuits	1	1	1	1	1
Compressor	On/off	On/off	2 x On/off	2 x On/off	2 x On/off



Model	076	085	098	125	136
Circuits	2	2	2	2	2
Compressor	2 x on/off	2 x on/off	2 x on/off	4 x on/off	4 x on/off



Standard equipment



EEV

The electronic expansion valve is used to **precisely control overheating** under various environmental conditions





6-button keyboard and graphic display on which **all information is displayed**



FLOOD SENSOR

The system includes an electronic relay installed in the electrical panel of the machine and a water detector.

CLOGGED FILTER SENSOR



The system includes a differential pressure switch installed in the electrical panel or in the front of the indoor unit



The water flow control in the finned coil is carried out by a 2-way modulating ball valve (Only DF Version)

SOUNDPROOF JACKET



The system includes a soundproof jacket for each compressor to obtain a **reduction of the sound level** of the unit (only Inverter compressor)





x-NEXT3-G02



- 1. Family overview
- 2. The application
- 3. Technical insight

4. Quality

- 5. Configurations
- 6. Performance
- 7. Control system
- 8. Further options
- 9. How to sell

Quality



Mitsubishi Electric approach



x-NEXT3-G02 grants the highest quality standards, thanks also to the adoption of specific Japanese design techniques.

Defect Prevention

Replacement

Kako Tora studies and solves defects encountered by previous similar ranges.

Poka Yoke prevents possible new defects and makes maintenance and service activities as easy as possible.

Facilitation

Eliminate the error




Design process - Industrialization

HIGH LEVEL OF INDUSTRIALIZATION

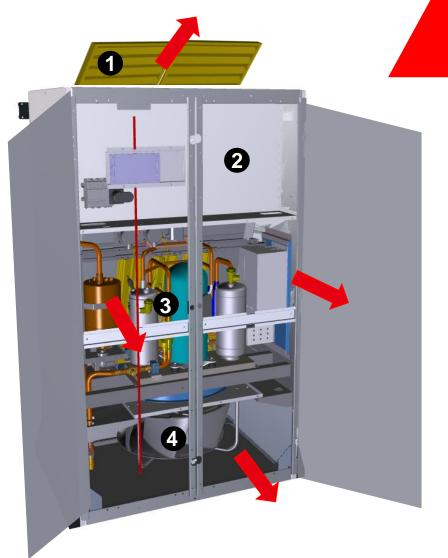
- Sub-assembly design
- Simplification of the plenum and damper proposal
- Reduction of spare part number







Design process - Maintenance



FULL FRONTAL ACCESSIBILITY

- 1 FILTERS
- 2 ELECTRIC BOX
- 3 REFRIGERANT CIRCUIT
 HUMIDIFIER
 INVERTER
- 4 FAN SECTION

4

Quality



Accessibility






4

Quality



Filter Removal









x-NEXT3-G02



- 1. Family overview
- 2. The application
- 3. Technical insight
- 4. Quality

5. Configurations

- 6. Performance
- 7. Control system
- 8. Further options
- 9. How to sell





DX

to be matched with remote air-cooled condenser.



equipped with built-in

water-cooled condenser.

FC available INTEGRATED

Dry cooler

DX-DF dual fluid system, chilled water coil + DX coil



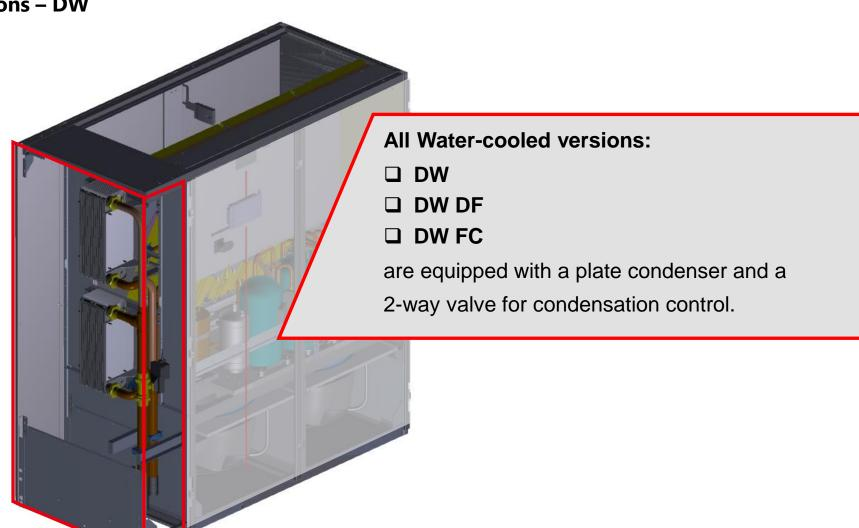
FC available dual fluid system,

chilled water coil + DX coil



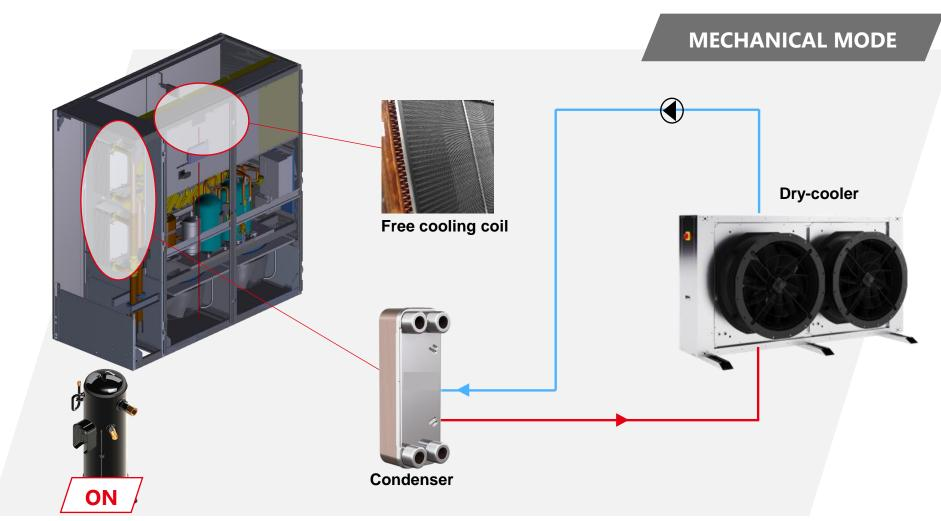


Versions – DW



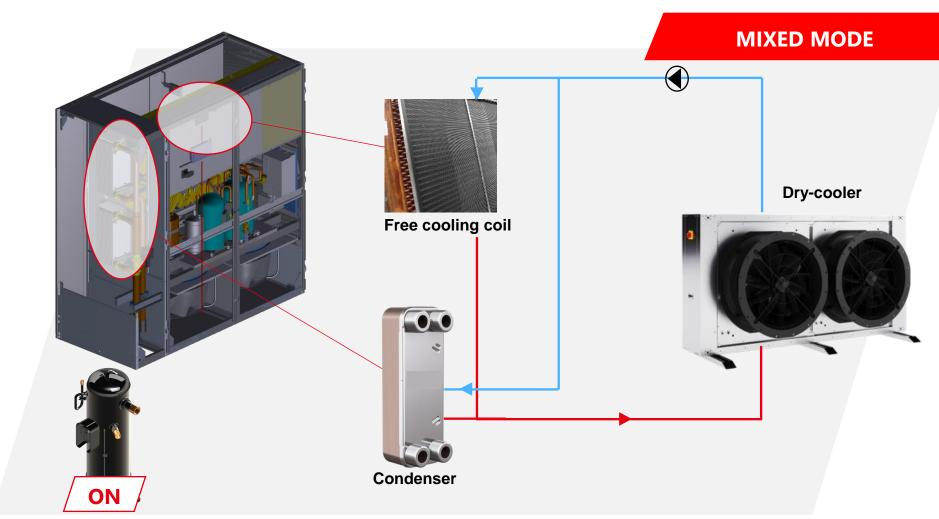


Versions – DW FC



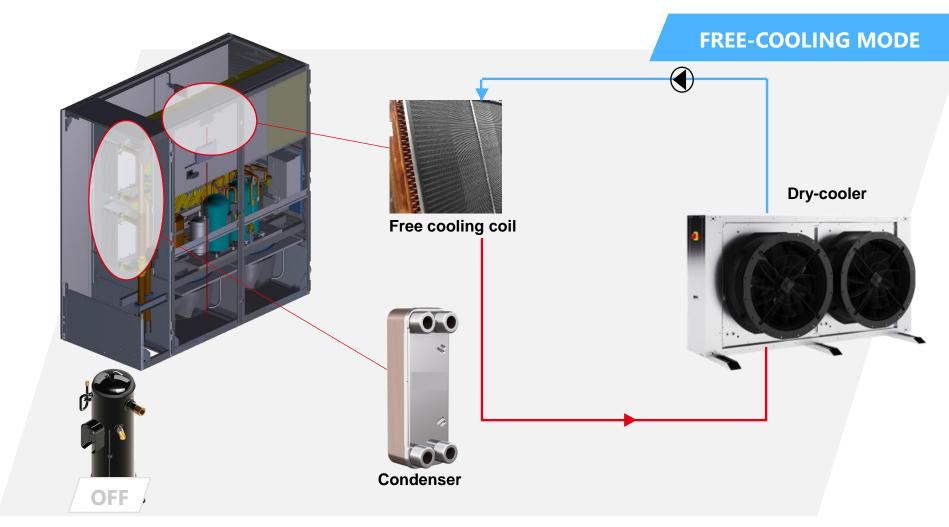


Versions – DW FC



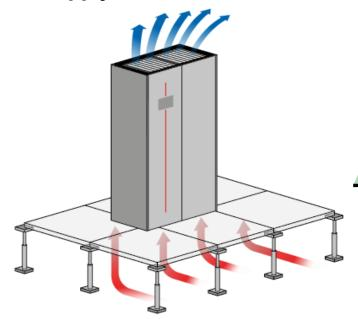


Versions – DW FC





Air supply

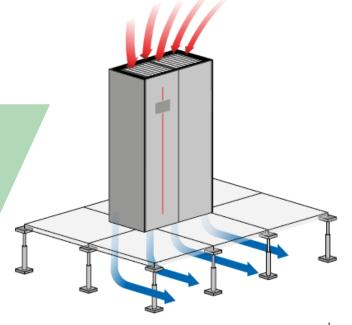


OVER air flow delivery and return from the **bottom**. Ideal for data centers with raised floor.

UNDER air flow delivery and return from the **top**.

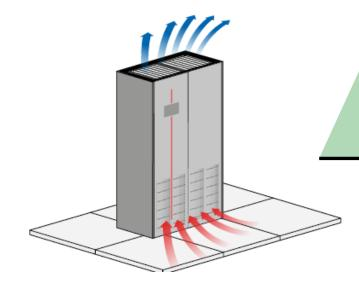
Improves system efficiency by following the natural air stratification in the room.

Ideal for data centers with raised floor.





Air supply

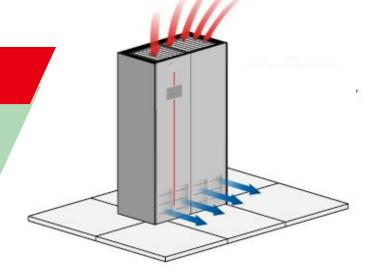


OVER air flow delivery and return from the **front**. Ideal for data centers without raised floor.

NEW

FRONTAL air flow delivery and return from the top.

Ideal for data centers without raised floor.







x-NEXT3-G02



- 1. Family overview
- 2. The application
- 3. Technical insight
- 4. Quality
- 5. Configurations

6. Performance

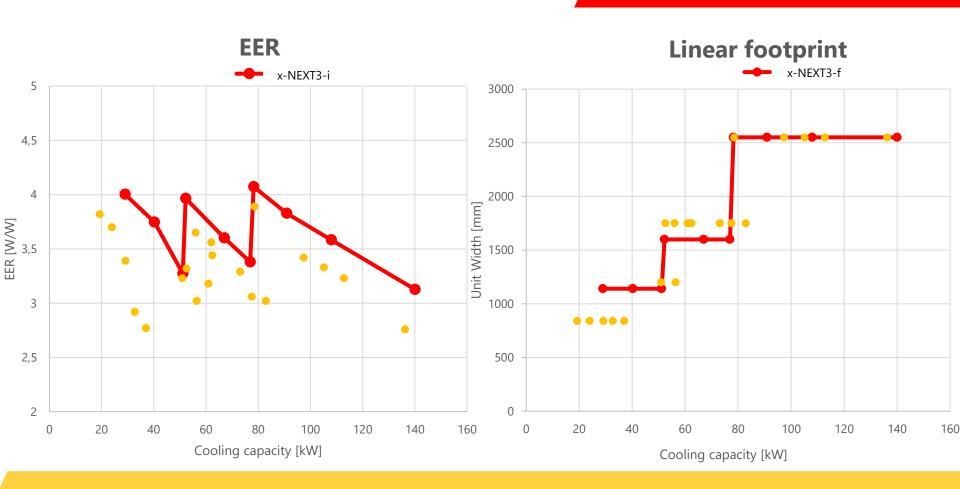
- 7. Control system
- 8. Further options
- 9. How to sell

Performance



Competitors' analysis: VSD range

Best efficiency-footprint trade-off in the market



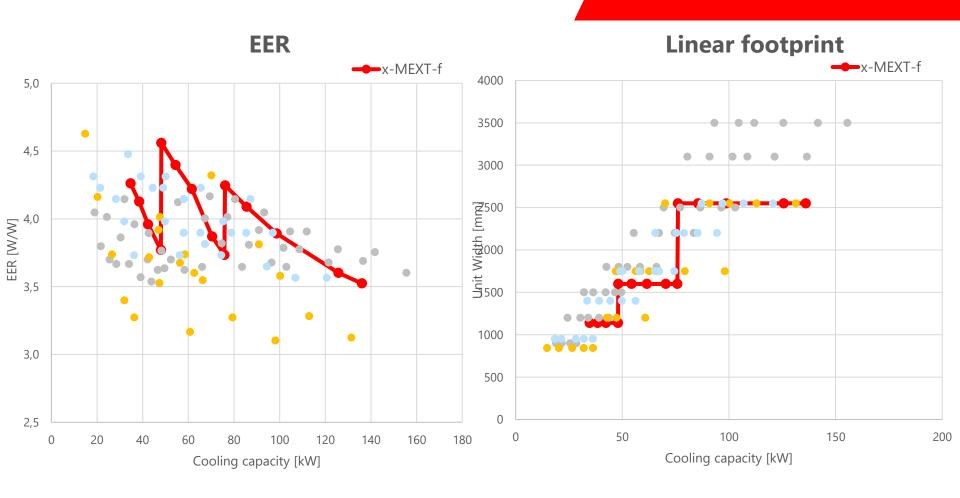
Comparison with currently the best inverter unit on the market

Performance



Competitors' analysis: ON/OFF range

Best efficiency-footprint trade-off in the market



Performance



Operating limits

Area "A": Unit operating envelope

Room air temperature:

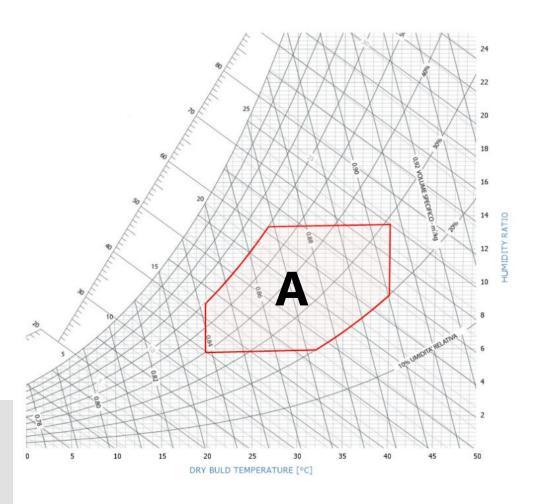
12,5°C minimum wet bulb temperature.
 24,5°C maximum wet bulb temperature.
 20°C minimum dry bulb temperature.
 40°C maximum dry bulb temperature.

Room air relative humidity:

20% minimum relative humidity.60% maximum relative humidity

EXTERNAL AIR TEMPERATURE

50°C	Maximum ambient air temperature.
-35°C	Minimum ambient air temperature for units
	equipped EC fans.
-40 °C	Minimum ambient air temperature for units
	equipped AC fans.







x-NEXT3-G02



- 1. Family overview
- 2. The application
- 3. Technical insight
- 4. Quality
- 5. Configurations
- 6. Performance
- 7. Control system
 - 8. Further options
 - 9. How to sell



Control





Proprietary settings for faster adaptive responses to different dynamics, in all operating conditions.

Fully in-house developed

Thermoregulation

Based on intake or supply air measurement.

Monitoring

Complete visualization of the operation status. User-friendly navigation.

Diagnostics

Complete alarm management, with and alarm history.

Security

3 levels of password: user, service, manufacturer.

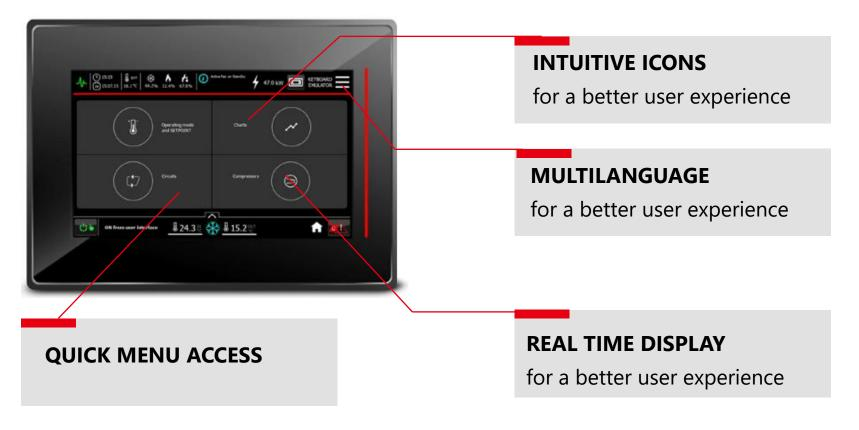
Connectivity

BMS: Modbus, LonWorks, BACnet MS/TP, BACnet-over-IP, Modbus over IP, SNMP.



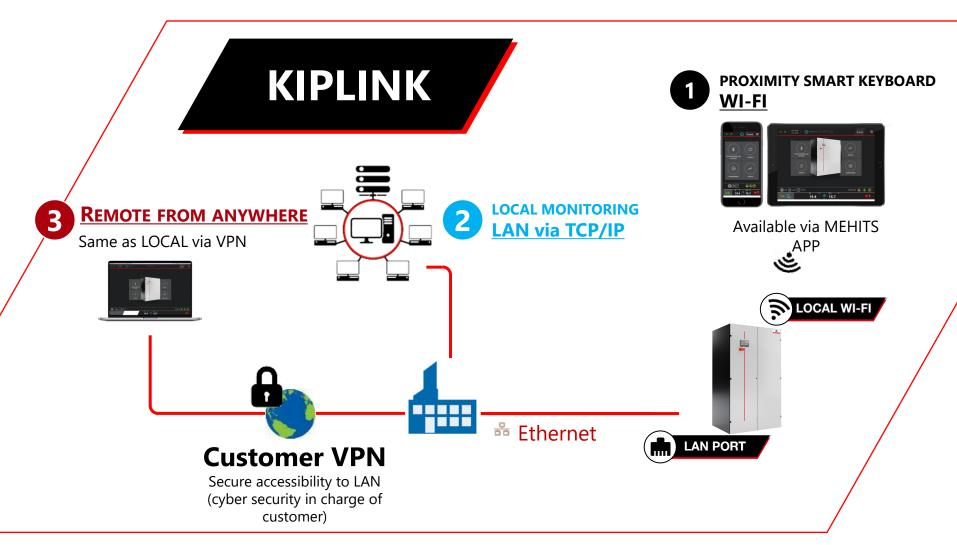
Accessories – TOUCH SCREEN 7' (opt. 6195)

The 7" touch screen display (opt.) with easy-to-read color graphics ensures the immediate visualization of the units' status and provides simple alarms and event management.





Accessories – KIPLINK (opt. 6196)





LAN logics

LAN functions



Already available in the unit!

- Dynamic Master
- Back up unit management (stand-by)
- Active Fan on Standby (AFS)
- Temperature and humidity average management
- Active Distribution Load (ADL)
- H&L Local Temperature Protection
- Active Pressure Load (APL)
- LAN alarm management
-
-

Up to 15 units per group!*



^{*}The unit must be connected through LAN cable





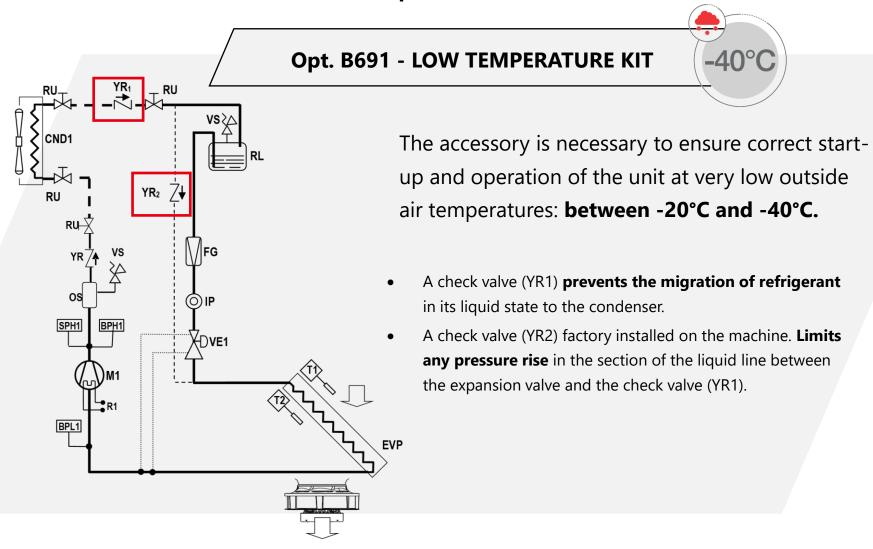
x-NEXT3-G02



- 1. Family overview
- 2. The application
- 3. Technical insight
- 4. Quality
- 5. Configurations
- 6. Performance
- 7. Control system
- 8. Further options
 - 9. How to sell



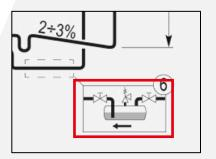
Accessories – EXTREME conditions KIT (opt. B691/B692/B693)





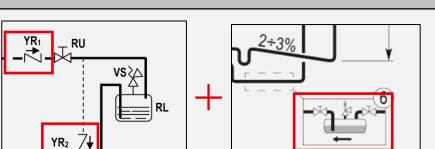
Accessories – EXTREME conditions KIT (opt. B691/B692/B693)

Opt. B693 - ADDITIONAL RECEIVER



In those installations with equivalent lengths of refrigerant lines more than 25 m (up to 100m), the installation of an additional liquid receiver is recommended, to be installed on the liquid line outside the unit (by the installer).


Opt. B692 - LOW TEMPERATURE KIT + ADDITIONAL RECEIVER



An additional liquid receiver can be requested in addition to the low temperature kit to be installed on the liquid line outside the unit



Accessories – PLENUM & DAMPER





PLENUM

Plenum management has been optimised:

- 1. Improve set of plenums
- 2. Rationalizations
- 3. Space saving design (plenum with integrated dumper
- 4. 60% COARSE bag filters to **increase efficiency**

DAMPER

New damper movement system simplifies access to filters for the maintenance

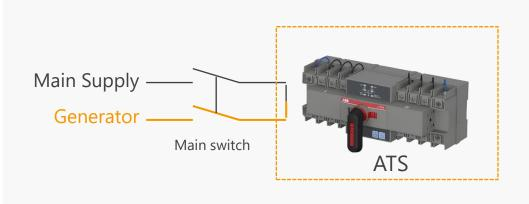


Accessories – DUAL POWER SUPPLY & FAST RESTART (opt. P111/4503)

DUAL POWER SUPPLY (opt. P111)

The unit, **equipped with an ATS***, can be connected to two separate power lines, to **enhance the system's dependability**.

In case of a **main line power outage**, the ATS* automatically **switches over to the backup line**, granting uninterrupted power supply to the unit.





^{*} ATS: Automatic Transfer Switch




Accessories – DUAL POWER SUPPLY & FAST RESTART (opt. P111/4503)



In the event of brief blackouts, it keeps the unit's microprocessor powered for a few minutes and ensures the **rapid resumption** of machine operation when normal power supply conditions are restored.



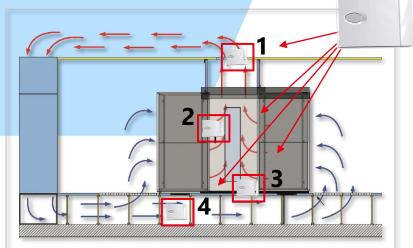
Accessories – Remote probes (opt. P071/P072/P073/P074)



In addition to the on-board temperature probes, the unit's control can manage **up to 4 remote T/RH probes**, to measure the return and the delivery air temperature in different positions inside the DC room.

The customer can choose between different types of calculation:

- Temperature of the first probe enabled
- Average temperature of the probes
- Highest temperature of the probes
- Lowest temperature of the probes.







x-NEXT3-G02



- 1. Family overview
- 2. The application
- 3. Technical insight
- 4. Quality
- 5. Configurations
- 6. Performance
- 7. Control system
- 8. Further options
- 9. How to sell



SELLING POINTS

- Best in class EER
- Full inverter technology
- Very compact Footprint
- Unique technologies: Proprietary fan + MCHX coil



HOW TO SELL

■ **How:** Full 3D package solution, selling point, performance, ELCAWorld selection software.

Where: Enterprise and Colocation DC (<1000 kW).
 New building and Replacement market

• **Who**: Installer and system integrator

